

Performance of W/c 28th June

Total numbers from pop ups: 1826
Total numbers from walk-ins at site: 349

Across 5 locations, 3 in Tang Hall, two in city centre

- •Burnholme Sports Centre
- •Uni. of York
- •Tang Hall Lane Surgery
- York St John University
- Jorvik Surgery


7 Day a week 8-8 walk in service for Askham Bar for all vaccine types, 1st and 2nd doses.

Pop-Ups W/c 5th July

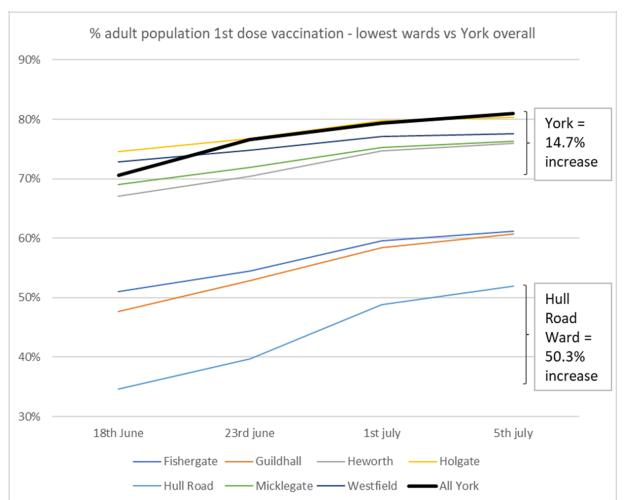
- 3 Locations
- •Uni. of York 400 walk in appointments on offer : Thursday 11:00-16:00
- •Jorvik 200 walk in appointments on offer: Saturday 08:00-12:30
- •Fishergate Primary School 600 walk in appointments on offer: Saturday 09:00-17:00

Askham Bar MVC

We have 5000 available 1st dose appointments across all days up to the 19th of July in Askham Bar and 2nd dose appointments for everyday











_						
Row Labels	Sum of Individuals	Sum of First Dose	Sum of % first dose	Sum of Not Vaccinated First Dose	Sum of Second Dose	Sum of % Second Dose
⊞ PRIORY MEDICAL GROUP YORK PCN	32316	29514	91.3%	2802	28357	87.7%
⊞ SELBY TOWN PCN	32824	30976	94.4%	1848	30217	92.1%
⊞ SOUTH HAMBLETON & RYEDALE PCN	26239	25302	96.4%	937	24896	94.9%
⊞ TADCASTER AND SELBY PCN	18494	17814	96.3%	680	17518	94.7%
⊞ WEST OUTER AND NORTH EAST YORK PCN	34837	33289	95.6%	1548	32544	93.4%
⊞ YORK CITY CENTRE PCN	22157	20197	91.2%	1960	19474	87.9%
⊕ YORK MEDICAL GROUP PCN	25017	22760	91.0%	2257	21869	87.4%
⊞ YORK EAST PCN	28100	26845	95.5%	1255	26222	93.3%
Grand Total	219984	206697	94.0%	13287	201097	91.4%





303,311

INDIVIDUALS WITHIN PRIORITY GROUPS

225,151

74.23% INVITED %

250,038 FIRST DOSE VACCINATED

82.44% FIRST DOSE VACCINATED % 185,622 SECOND DOSE VACCINATED 61.20%

SECOND DOSE VACCINATED %

53,273 NOT VACCINATED FIRST DOSE

17.56% NOT VACCINATED FIRST DOSE % 117,689 NOT VACCINATED SECOND DOSE

38.80% NOT VACCINATED SECOND DOSE %

NHS

COVID Vaccine Uptake - CCG

SELECTED CCG: NHS VALE OF YORK CCG	CELECTED I	CCC, MHC VALE OF VODIC	000
	SELECTED	CCG: NHS VALE OF TORK	

			INI	DIVIDUALS B	Y CCG				
CCG ▲	Individuals	Not Vaccinated First Dose	Not Vaccinated Second Dose	First Dose	Second Dose	Invited	% First Dose/Indiv.	% Second Dose/Indiv.	% Invited/Indiv.
NHS VALE OF YORK CCG	303,311	53,273	117,689	250,038	185,622	225,151	82,44%	61.20%	74.23%
Total	303,311	53,273	117,689	250,038	185,622	225,151	82.44%	61.20%	74.23%

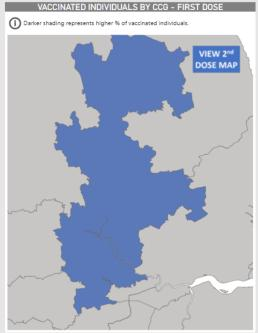
	INDIVIDU	ALS BY PRIOR	<u>ITY GROUPS (IN</u>	IDIVIDUA	<u>LS MAY APP</u>	EAR IN	MULTIPLE G	ROUPS)	
Priority Groups	Individuals	Not Vaccinated First Dose	Not Vaccinated Second Dose	First Dose	Second Dose	Invited	% First Dose/Indiv.	% Second Dose/Indiv.	% Invited/Indiv.
Age 18-29	62,971	25,320	53,517	37,651	9,454	48,878	59.79%	15.01%	77.62%
Age 30-39	47,920	12,881	36,370	35,039	11,550	35,595	73.12%	24.10%	74.28%
Age 40-49	44,483	7,051	17,226	37,432	27,257	32,235	84.15%	61,28%	72,47%
Age 50-54	25,299	2,309	3,166	22,990	22,133	16,634	90.87%	87.49%	65.75%
Age 55-59	25,460	1,883	2,362	23,577	23,098	18,459	92.60%	90.72%	72,50%
Age 60-64	22,276	1,302	1,611	20,974	20,665	17,079	94.16%	92.77%	76,67%
Age 65-69	19,223	853	1,088	18,370	18,135	17,718	95.56%	94.34%	92.17%
Age 70-74	20,356	698	892	19,658	19,464	17,123	96.57%	95.62%	84.12%
Age 75-79	14,748	369	478	14,379	14,270	13,105	97.50%	96.76%	88.86%
Age 80+	19,919	465	638	19,454	19,281	8,280	97.67%	96.80%	41.57%
Carers - DWP	3,148	426	646	2,722	2,502	2,580	86.47%	79.48%	81.96%
Carers - LA	1,924	132	231	1,792	1,693	1,245	93.14%	87.99%	64.71%
Clinically Extremely Vulnerable	18,935	778	1,129	18,157	17,806	12,623	95.89%	94.04%	66.66%
COVID19 at risk	39,762	3,575	5,726	36,187	34,036	20,458	91.01%	85.60%	51.45%
Lichfield	1	0	0	1	1	0	100.00%	100.00%	0.00%
NHS and social care Worker	8,670	497	783	8,173	7,887	1,154	94.27%	90.97%	13,31%
Other – 0 to 17	264	0	137	264	127	12	100.00%	48.11%	4.55%

Run by: s.macey@nhs.net on 07/07/2021; V3.1.1

1,108 24 hrs DIFF FIRST DOSE

24 hrs DIFF SECOND DOSE

908 7 DAY MOVING AVG FIRST DOSE 1,135 7 DAY MOVING AVG SECOND DOSE



H&SC worker data not complete (Under 80s vaccinated maybe H&SC workers)

